CYBERSOURCE ANALYTICS

Historical Analytics / Settlements Quick Start Guide

Historical Analytics provides deep payments intelligence insights highlighting performance overview, authorizations, and captures. Showing settlement by counts, amounts, and channel.

Access

Go to https://ebc2.cybersource.com to enter login information: Organization Name: your Account or Merchant ID User Name: your CyberSource credentials Password: your CyberSource password Expand the left navigation panel and click on Analytics. Under Historical, select Settlements.

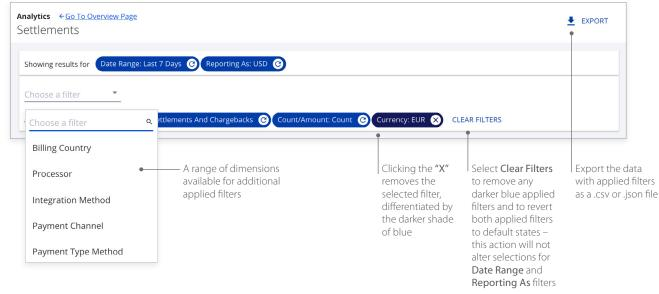
sciect settlements.

Historical Analytics Settlements

Section 1 Horizontal Filtering Toolbar and Export Function

If logged in to the SSO or "_acct" level, the **Settlements** section of Historical Analytics will display default results for **Date Range: Last 7 Days**, and **Reporting As: USD**. Variations on these dimensions may be selected. Additional applied filters are located below with two default applied filters for **Transaction Status: Settlements and Chargebacks** and **Count/ Amount: Count**, plus a drop-down menu to select additional dimensions to further explore. The example below shows an applied filter for **Currency: EUR**, with the drop-down menu revealing more filters that could be applied to **Settlement** results.

Horizontal Filtering Toolbar and Export Function



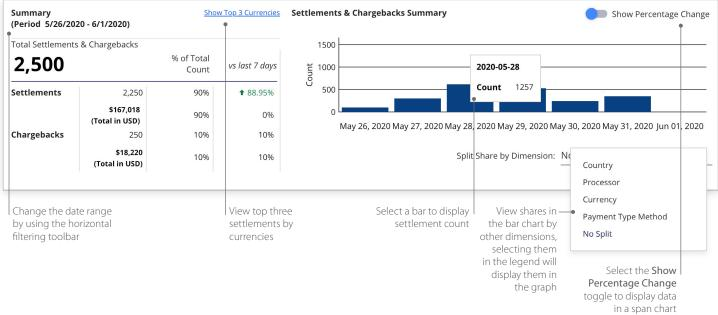


Section 2 My Business Analytics for Settlements and Chargebacks

The left side of this section shows a **Summary** table with line items for **Settlements** and **Chargebacks** with **Percentage of Total Count** and the rate in the selected date range. A text link to **Show Top 3 Currencies** expands the table to reveal the next two currencies with the most settlements and chargebacks.

The right side of the section shows the **Settlements and Chargebacks Summary** bar chart with a default **No Split** share view. Selecting categories from the drop-down menu displays dimensions that can be revealed by hovering over their respective legends. Hovering over any category in a legend brings focus to that category in each bar. Clicking on a legend category makes it unavailable and temporarily removes the content from the display. Clicking again on the category restores the content to its original state.

My Business Analytics for Settlements and Chargebacks

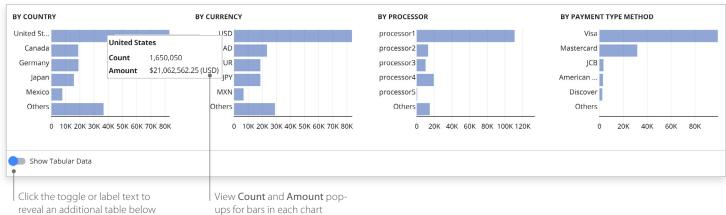


Section 3 Comparisons for Settlements and Chargebacks

A series of four bar charts showing comparisons by **Country**, **Currency**, **Processor**, and **Payment Type Method**. Hovering over any bar in a chart displays a pop-up for **Count** and **Amount** for that category. Selecting the **Show Tabular Data** option below the bar charts reveals the **Settlement Summary Data for Settlements and Chargebacks**.

Comparisons for Settlements and Chargebacks

this section



CyberSource® A Visa Solution

Section 4 Settlement Summary Data for Settlements and Chargebacks

Clicking the **Show Tabular Data** toggle moves it to the right and reveals a table with all dimensions used to display the data. Selecting the arrows next to each header displays the data in alphabetical order from A to Z or Z to A. Filter fields below the header allow searching within the category. The header area scrolls horizontally to reveal more dimensions.

Settlement Summary Data for Settlements and Chargebacks

Show Tabular Data	
Settlement Summary Data	for Settlements And Chargebacks

Date 🗢	Transaction Type 🔅	Payment Type Method 🔶	Processor 🔶	• Country 🗢	Currency	Count 🗢	Amount(loca
Filter	Filter	Filter	Filter	Filter	Filter	Filter	Filter
2020-05-26	settlements	Unavailable	processor1	Canada	CAN	2	ō
2020-05-26	settlements	Unavailable	processor4	United States	USD	2	2
2020-05-27	settlements	Unavailable	processor2	Germany	EUR	6-	1
2020-05-27	settlements	Unavailable	processor2	United States	USD	7	C
2020-05-28	settlements	Unavailable	processor3	Brazil	BRL	5	5
2020-05-28	settlements	Unavailable	processor5	France	EUR	1	7
2020-05-29	settlements	Unavailable	processor4	Japan	JPY	3	7
2020-05-29	settlements	Unavailable	processor2	Canada	CAN	4	7
e Show Tabu ggle selected e table		Adjust the width of each column	Enter a search term to explore specifics	Scroll horizontally within the header bar		Select an arrow to change content order	

Historical Analytics Summary

Descriptive analytics with payer authorizations, authorizations, captures and settlement by counts, amounts, channel, and BIN. Performance summary data visualizations are displayed by the following dimensions:

- Processor
- Reason code
- Payment type method
- Country
- Currency
- Count
- Amount in local currency
- Amount in single currency
- Channel
- Issuer BIN

For more information contact your CyberSource account rep or visit us at https://www.cybersource.com/en-us/support.html

CYBERSOURCE, VISA U.S.A. INC., OR ANY OF THEIR AFFILIATES DO NOT MAKE ANY WARRANTIES AS TO THE ACCURACY OF THE DASHBOARD OR THE DATA CONTAINED THEREIN.