CYBERSOURCE ANALYTICS

Historical Analytics / Authentication Quick Start Guide

Historical Analytics provides deep payments intelligence insights highlighting performance overview, authorizations, and captures. Showing settlement by counts, amounts, and channel.

Access

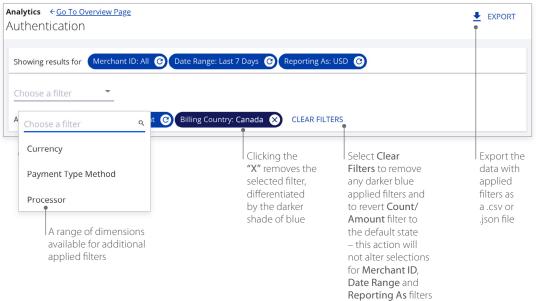
Go to <u>https://ebc2.cybersource.com</u> to enter login information: Organization Name: your Account or Merchant ID User Name: your CyberSource credentials Password: your CyberSource password Expand the left navigation panel and click on Analytics. Under Historical,

select Authentication.

Historical Analytics Authentication

Section 1 Horizontal Filtering Toolbar and Export Function

If logged in to the SSO or "_acct" level, the **Authentication** section of Historical Analytics will display default results for **Merchant ID: All, Date Range: Last 7 Days**, and **Reporting As: USD**. Variations on these dimensions may be selected. An additional applied filter for **Count/ Amount: Count** is located below, plus a drop-down menu to select additional dimensions to further explore. The example below shows an applied filter for **Billing Country: Canada**, with the drop-down menu revealing more filters that could be applied to **Authentication** results.



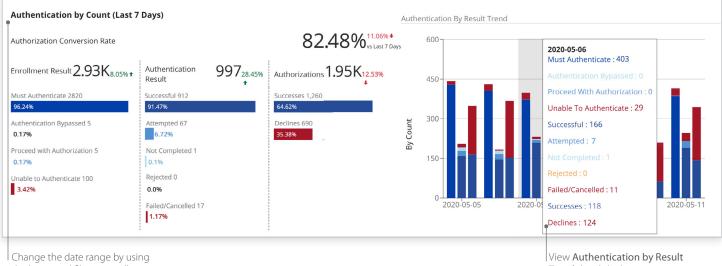
Horizontal Filtering Toolbar and Export Function



Section 2 My Business Analytics – Authentication

The left side of this section shows **Authorization Conversion Rate** metrics for **Enrollment Result, Authentication Result,** and **Authorizations** for the selected date range. The right side of the section shows the **Authentication By Result Trend** bar chart. Hovering over any bar displays a pop-up wth additional details related to authentication.

My Business Analytics - Authentication



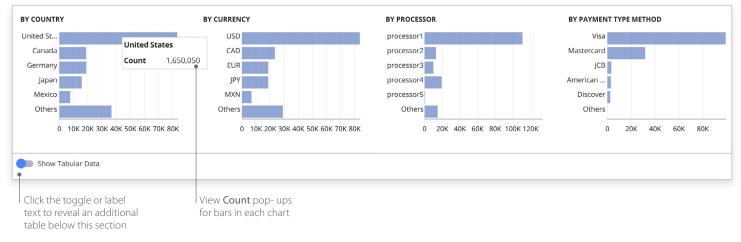
the horizontal filtering toolbar

View Authentication by Result Trend details by hovering over a bar to display a pop-up

Section 3 Comparisons for Total Enrolled

A series of four bar charts showing comparisons by **Country**, **Currency**, **Processor**, and **Payment Type Method**. Hovering over any bar in a chart displays a pop-up for **Count** in that category. Selecting the **Show Tabular Data** option below the bar charts reveals the **Details** table.

Comparisons for Total Enrolled



Section 4 Details

Clicking the **Show Tabular Data** toggle moves it to the right and reveals a table with all dimensions used to display the data. Selecting the arrows next to each header displays the data in alphabetical order from A to Z or Z to A. Filter fields below the header allow for searching within the category. The header area scrolls horizontally to reveal more dimensions.

etails									
Date 🍦	Authentication Transaction	Country 🌣	Payment Type	Reason Code	Reason Code Description 🚊	Processor 🗢 Co	ount 🍦	Currency 🗘	Amount(loc
Filter	Filter	Filter	Filter	Filter	Filter	Filter Fi	lter	Filter	Filter
2020-05-25	authentic_validate	France	Visa	A	Payer Authentication Validatio	Unavailable	6	EUR	
2020-05-25	authentic_enroll	France	Visa	U	Payer Authentication Enrollme	Unavailable	4	EUR	
2020-05-25	authentic_validate	Germany	Visa	Y	Payer Authentication Validatio	Unavailable	2	EUR	
2020-05-25	authentic_enroll	Germany	Visa	Y	Payer Authentication Enrollme	Unavailable	2	EUR	
2020-05-25	authentic_validate	Italy	Mastercard	Y	Payer Authentication Enrollme	Unavailable	2	EUR	
2020-05-25	authentic_enroll	Italy	Mastercard	Y	Payer Authentication Validatio	Unavailable	45	EUR	
2020-05-25	authentic_validate	Sweden	Visa	U	Payer Authentication Validatio	Unavailable	9	EUR	
2020-05-25	authentic_enroll	Sweden	Visa	N	Payer Authentication Validatio	Unavailable	3	EUR	
he Show T	abular Data toggle	Enter a search	term	Adjust	: the width of S	elect an arrow to		Scroll horizor	ntally

Historical Analytics Summary

Descriptive analytics with payer authorizations, authorizations, captures and settlement by counts, amounts, channel, and BIN. Performance summary data visualizations are displayed by the following dimensions:

- Processor
- Reason code
- Payment type method
- Country
- Currency
- Count
- Amount in local currency
- Amount in single currency
- Channel
- Issuer BIN

For more information contact your CyberSource account rep or visit us at https://www.cybersource.com/en-us/support.html

CYBERSOURCE, VISA U.S.A. INC., OR ANY OF THEIR AFFILIATES DO NOT MAKE ANY WARRANTIES AS TO THE ACCURACY OF THE DASHBOARD OR THE DATA CONTAINED THEREIN.